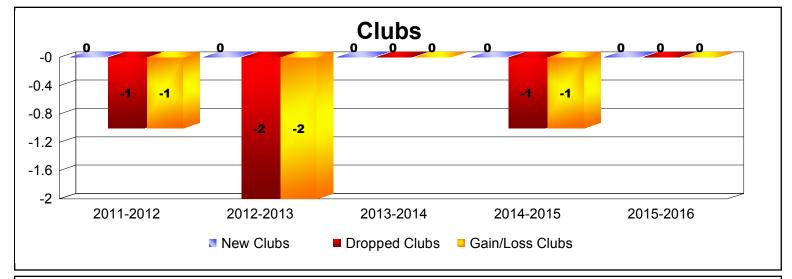
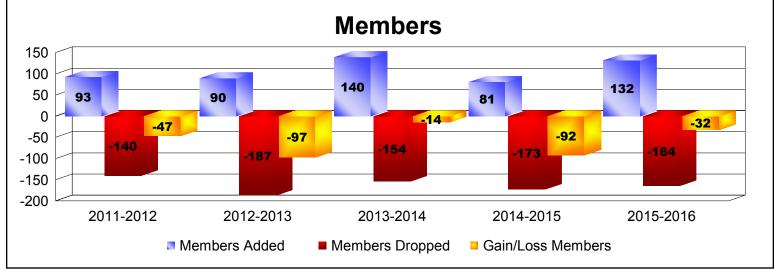
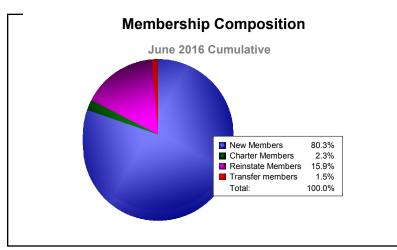
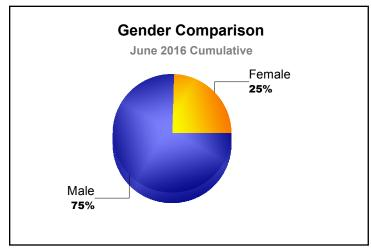
District 42 As of June 2016 Cumulative

Year	New Clubs	Dropped Clubs	Gain/ Loss Clubs	New Members	Charter Members	Reinstate Members	Transfer Members	Total Member Added	Total Members Dropped	Gain/ Loss Members
2011-2012	0	-1	-1	85	3	2	3	93	-140	-47
2012-2013	0	-2	-2	78	0	11	1	90	-187	-97
2013-2014	0	0	0	96	0	42	2	140	-154	-14
2014-2015	0	-1	-1	75	0	4	2	81	-173	-92
2015-2016	0	0	0	106	3	21	2	132	-164	-32
Average	0	-1	-1	88	1	16	2	107	-164	-56









MBR0065 Page 1 of 1 9/15/2016 10:46:26AM